



Project:	
Type:	



The Traxon Media Pixel Ribbon VB is an IP67 flexible neon strip which can be controlled directly using DMX512. The vertical bending (VB), together with the horizontal bending (HB) Ribbon provides flexibility to fit on any curved surface to accommodate architectural structures. Featuring a 0.66" / 16.7 mm LED pitch with a 3.9" / 100 mm pixel pitch, the Media Pixel Ribbon is available in an assortment of colors and CCT options, has multiple mounting options to meet project needs, and is able to be customized for number of pixels, ribbon lengths, and cable feed position.

Product Specifications







	1107
Models	DW (W: 2700K+6500K)
Light Source	High intensity SMT White LEDs
Pixels	61 pixels per roll 3 pixels per ft / 10 pixels per m¹
LED pitch	0.66" / 16.7 mm
Pixel Pitch	3.9" / 100 mm
Cutting Pitch	3.9" / 100 mm
CRI for White LED	> 80
SDCM for White LED	3-steps
Luminous Flux	70 lm per ft / 230 lm per m
Efficacy	25 lm/W
Beam Angle	120°
Housing	UV resistant diffused silicone
Dimensions (W x H)	0.4" x 0.5" / 10 mm x 12 mm
Max. length	20' / 6.1m per roll
Weight (per roll)	3.36 lb / 1525 g
Mounting	Various mounting brackets and channels
Min. Bend Radius	5.9" / 150 mm
Regulatory Listing & Safety Approval	cETLus, FCC, RoHS, REACH; IK08
Operating Temperature	-4°F to 122°F / –20°C to +50°C
Storage Temperature	-40°F to 158°F / -40°C to +70°C
Environment	IP67 Outdoor Rated; suitable for coastal environments
Humidity	0 to 90% non-condensing

Electrical Specifications

Input Voltage	24V DC
Power Consumption (Typ.)	2.9 W per foot / 9.6 W per meter

System Specifications

Control	DMX512
Power Supply	100W 24V DC Outdoor
Addressing Options	Manual Addressing with 3rd party addressing device

^{1.} Pixel per meter can be customized to 5 pixels, 2 pixels or 1 pixel.

Please consult regional sales office for more information, pricing and lead time.

LED CHARACTERISTICS Because LEDs are semiconductor devices, their performances are subject to inherent variability commonly found in semiconductor industry. To improve consistency in performance across the same product, LED manufacturers "sort" LEDs into bins according to different preset parameters, such as forward driving voltage, illumination, etc. Whereas binning is a sorting function, it is not a correction process. Inherent variability in the manufacturing process results always in different binning distributions according to different production bits. Traxon uses automatically binned LEDs on its products, thereby minimizing output variations within the model range.

As with all electronic devices, LED output degrades over time – a term called lumen depreciation. This also explains why it is nearly impossible to expect photometric performances of two LED products with different service life spans to be the same. The rate of LED degrade is a complicate function of many factors such as operating efficiency, duration of continuous operation, and more significantly, environmental conditions (ambient imperature or example). If allowed working under opiniting length experitation great and with good verification, LED devices enjoy ong service lives over conventional light sources. When using/installing LED devices, care should be taken to ensure that the devices will operate within the operating conditions specified in respective product literature.

Lumen measurement compiles with LM-79-08 standard. Lumen maintenance is calculated based on LM-80 compliant measurement.

www.traxontechnologies.com | www.osram.us/traxon

©2021 TRAXON TECHNOLOGIES - AN OSRAM BUSINESS, ALL RIGHTS RESERVED. TRAXON™, TX CONNECT[®], ARE TRADEMARKS OF TRAXON TECHNOLOGIES, U.S. PATENTS, E.U. PATENTS, JAPAN PATENTS, OTHER PATENTS PENDING. SPECIFICATIONS ARE SUBJECT TO CHANGE WITHOUT NOTICE.

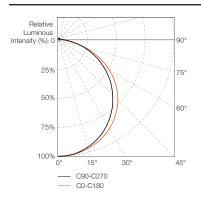
Source Specifications

LED Source

High intensity SMT White LEDs

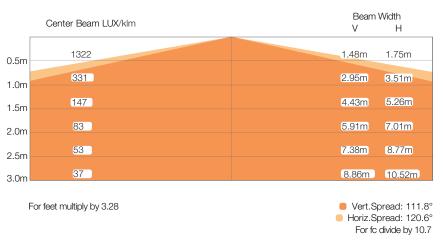
Candela Distribution

Light Output



Color	Luminous Flux per ft (lm)	Center Intensity (cd)	Efficacy (lm/W)
DW			,
DW (full-on) WW CW	70 34 36	76 37 39	25 24 26

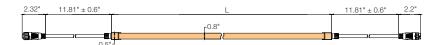
Illuminance at a Distance



IES and LDT files are available for download from the Traxon website.

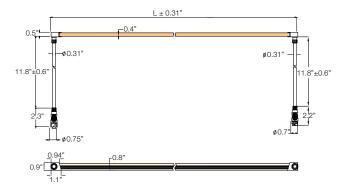
Media Pixel Ribbon

End cable feed (H1)

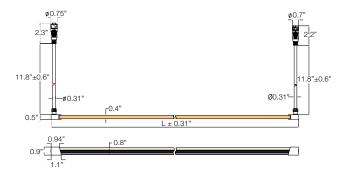




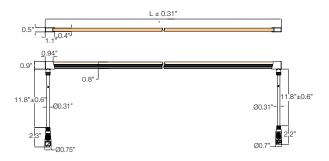
Left side cable feed (H2L)



Right side cable feed (H2R)



Bottom cable feed (H3)



Model	Max. Ribbon length with single power feed	Actual product length with endcap at 2-ends, L
DW & W	20' / 6.1m	20'+0.8" / 6.1m+20mm

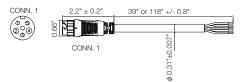
Remark: For other customized lengths (in multiples of 4" / 100 mm), the actual product length would be customized length + 0.8" / + 20mm.

Connection Accessories

RB CONNECTOR ENDCAP 1200HMIP67 (AM400870055)

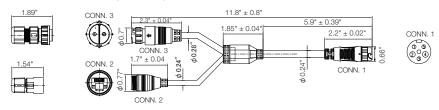


RB 5PIN STARTER CABLE 1M IP67 (AM400840055) RB 5PIN STARTER CABLE 3M IP67 (AM400850055)

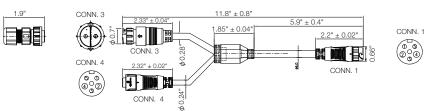


Description	Color
Address(PI)	Green ===
V-	Black ====
DMX+	Yellow
V+	Red ===
DMX-	Blue
	V- DMX+ V+

RB RJ45 STARTER Y-CABLE IP67 (AM401000055)

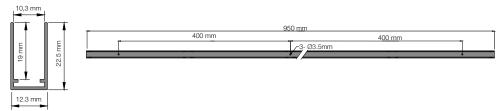


RB 5PIN POWER INJ Y-CABLE IP67 (AM400990055)

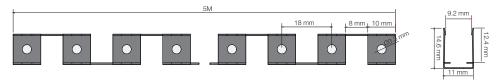


Mounting Accessories

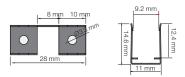
Aluminium U-channel U-CHANNEL OUTDOOR HB 950 (AM400980055)



304 Stainless Steel Flexible Strip FLEXIBLE MOUNT STRIP HB 5M / ROLL (AM400940055)

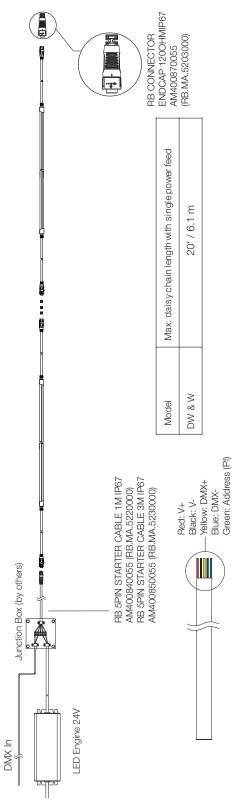


SINGLE MOUNT BRACKET HB (AM400960055)



Typical Wiring with 5-pin Starter Cable

NOTE: Mounting accessories not shown.

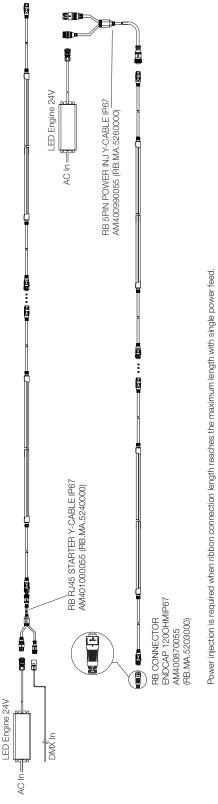


www.traxontechnologies.com | www.osram.us/traxon

©2021 TRAXON TECHNOLOGIES - AN OSRAM BUSINESS. ALL RIGHTS RESERVED. TRAXON™, TX CONNECT®, ARE TRADEMARKS OF TRAXON TECHNOLOGIES. U.S. PATENTS, E.U. PATENTS, JAPAN PATENTS, OTHER PATENTS PENDING. SPECIFICATIONS ARE SUBJECT TO CHANGE WITHOUT NOTICE.

Typical Power Injection with Wiring Y-Cable

NOTE: Mounting accessories not shown.



www.traxontechnologies.com | www.osram.us/traxon

©2021 TRAXON TECHNOLOGIES - AN OSRAM BUSINESS, ALL RIGHTS RESERVED. TRAXON™, TX CONNECT[®], ARE TRADEMARKS OF TRAXON TECHNOLOGIES. U.S. PATENTS, E.U. PATENTS, JAPAN PATENTS, OTHER PATENTS PENDING. SPECIFICATIONS ARE SUBJECT TO CHANGE WITHOUT NOTICE.

Ordering

Fixtures

Model No.	Description	Item Code
RB.UO.6160200	PX RB DW2765 61PPR 20FT DX H1 IP67 ETL (END CABLE FEED)	AM433780055
RB.UO.6160220	PX RB DW2765 61PPR 20FT DX H2L IP67 ETL (SIDE CABLE FEED LEFT)	AM433850055
RB.UO.6160290	PX RB DW2765 61PPR 20FT DX H2R IP67 ETL (SIDE CABLE FEED RIGHT)	AM433920055
RB.UO.6160230	PX RB DW2765 61PPR 20FT DX H3 IP67 ETL (BOTTOM CABLE FEED)	AM433990055

TX Connect

Model No.	Description	Item Code
RB.MA.5220000	RB 5PIN STARTER CABLE 1M IP67	AM400840055
RB.MA.5230000	RB 5PIN STARTER CABLE 3M IP67	AM400850055
RB.MA.5270000	RB 5PIN STARTER CABLE 5M IP67	AM415500055
RB.MA.5260000	RB 5PIN POWER INJ Y-CABLE IP67	AM400990055
RB.MA.5240000	RB RJ45 STARTER Y-CABLE IP67	AM401000055
N/A	RB CONNECTOR ENDCAP IP67	AM400860055
RB.MA.5203000	RB CONNECTOR ENDCAP 1200HM IP67	AM400870055

TX Cutting tools

Model No.	Description	Item Code
N/A	PX RIBBON CUTTING TOOL	AM412950055
N/A	PX RIBBON SEALING GLUE 100ML	AM412960055
N/A	RX RIBBON HB FIELDCUT ENDCAP 20PC	AM412980055

TX Mounting

Model No.	Description	Item Code
N/A	FLEXIBLE MOUNT STRIP HB 5M	AM400940055
N/A	SINGLE MOUNT BRACKET HB 20PC	AM400960055
N/A	U-CHANNEL OUTDOOR HB 950	AM400980055

TX Power Supply

Model No.	Description	Item Code
N/A	LED ENGINE 100W 24V OUTDOOR	AM175860055

Addressing Device

Please contact your sales representative for details.

Our Brands





©2021 TRAXON TECHNOLOGIES - AN OSRAM BUSINESS. ALL RIGHTS RESERVED. TRAXON™, TX CONNECT®, ARE TRADEMARKS OF TRAXON TECHNOLOGIES. U.S. PATENTS, E.U. PATENTS, JAPAN PATENTS, OTHER PATENTS PENDING. SPECIFICATIONS ARE SUBJECT TO CHANGE WITHOUT NOTICE.