



Project:	
Type:	

The Traxon Media Pixel Ribbon VB is an IP67 flexible neon strip which can be controlled directly using DMX512. The vertical bending (VB), together with the horizontal bending (HB) Ribbon provides flexibility to fit on any curved surface to accommodate architectural structures. Featuring a 0.66" / 16.7 mm LED pitch with a 3.9" / 100 mm pixel pitch, the Media Pixel Ribbon is available in an assortment of colors and CCT options, has multiple mounting options to meet project needs, and is able to be customized for number of pixels, ribbon lengths, and cable feed position.

# Product Specifications





Product Specification	S	colous	IP67	11100
Models	RGB			
Light Source	High intensity SMT RGB LEDs			
Color Range	16.7 Million additive RGB colors			
Pixels	61 pixels per roll 3 pixels per ft / 10 pixels per m¹			
LED pitch	0.66" / 16.7 mm			
Pixel Pitch	3.9" / 100 mm			
Cutting Pitch	3.9" / 100 mm			
Luminous Flux	61 lm per ft / 200 lm per m			
Efficacy	18 lm/W			
Beam Angle	120°			
Housing	UV resistant diffused silicone			
Dimensions (W x H)	0.6" x 0.63" / 15 mm x 16 mm			
Max. length	20' / 6.1m per roll			
Weight (per roll)	3.5 lb / 1601 g			
Mounting	Various mounting brackets and channels			
Min. Bend Radius	5.9" / 150 mm			
Regulatory Listing & Safety Approval	cETLus, FCC, RoHS, REACH, IK08			
Operating Temperature	-4°F to 122°F / –20°C to +50°C			
Storage Temperature	-40°F to 158°F / -40°C to +70°C			
Environment	IP67 Outdoor Rated; suitable for coastal environments			
Humidity	0 to 90% non-condensing			

## **Electrical Specifications**

Input Voltage	24V DC
Power Consumption (Typ.)	3.4 W per foot / 11 W per meter

# **System Specifications**

Control	DMX512
Power Supply	100W 24V DC Outdoor
Addressing Options	Addressing with 3rd party addressing device

<sup>1.</sup> Pixel per meter can be customized to 5 pixels, 2 pixels or 1 pixel.

Please consult regional sales office for more information, pricing and lead time.

LED CHARACTERISTICS Because LEDs are semiconductor devices, their performances are subject to inherent variability commonly found in semiconductor industry. To improve consistency in performance across the same product, LED manufacturers "sort" LEDs into bins according to different preset parameters, such as forward driving voltage, illumination, etc. Whereas binning is a sorting function, it is not a correction process. Inherent variability in the manufacturing process results always in different binning distributions according to different production lots. Traxon uses automatically binned LEDs on its products, thereby minimizing output variations within the model range.

As with all electronic devices, LED output degrades over time – a term called lumen depreciation. This also explains why it is nearly impossible to expect photometric performances of two LED products with different service life spans to be the same. The rate of LED degrade is a complicate function of many factors such as operating efficiency, duration of continuous operation, and more significantly, environmental conditions (ambient imperature or example). If allowed working under opiniting length experitation great and with good verification, LED devices enjoy ong service lives over conventional light sources. When using/installing LED devices, care should be taken to ensure that the devices will operate within the operating conditions specified in respective product literature.

Lumen measurement compiles with LM-79-08 standard. Lumen maintenance is calculated based on LM-80 compliant measurement.

#### www.traxontechnologies.com | www.osram.us/traxon

©2021 TRAXON TECHNOLOGIES - AN OSRAM BUSINESS, ALL RIGHTS RESERVED. TRAXON™, TX CONNECT<sup>®</sup>, ARE TRADEMARKS OF TRAXON TECHNOLOGIES. U.S. PATENTS, E.U. PATENTS, JAPAN PATENTS, OTHER PATENTS PENDING. SPECIFICATIONS ARE SUBJECT TO CHANGE WITHOUT NOTICE.

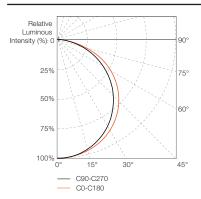
#### Source Specifications

LED Source

High intensity SMT RGB LEDs

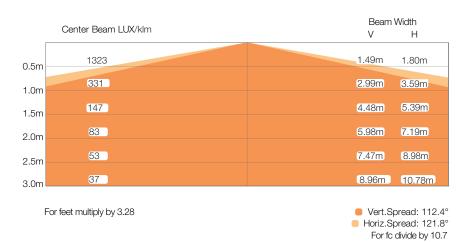
#### Candela Distribution

Light Output



Color	Luminous Flux per ft	Center Intensity	Efficacy
	(lm)	(cd)	(lm/W)
RGB			
RGB (full-on)	61	66	18
Red	7	8	9
Green	20	22	27
Blue	4	4	5

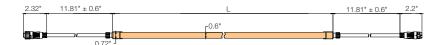
#### Illuminance at a Distance



IES and LDT files are available for download from the Traxon website.

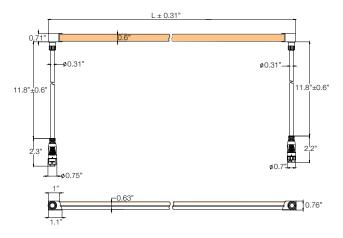
#### Media Pixel Ribbon

# End cable feed (V1)

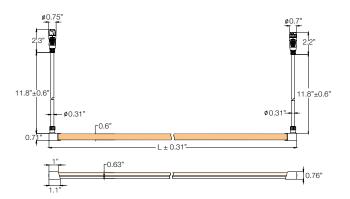




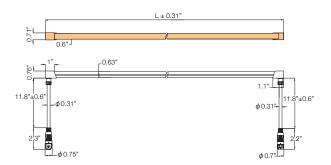
# Left side cable feed (V2L)



# Right side cable feed (V2R)



## Bottom cable feed (V3)



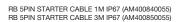
Model	Max. Ribbon length with single power feed	Actual product length with endcap at 2-ends, L
RGB+W & RGB	20' / 6.1m	20'+0.8" / 6.1m+20mm

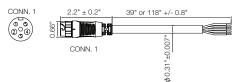
Remark: For other customized lengths (in multiples of 4" / 100 mm), the actual product length would be customized length + 0.8" / + 20mm.

#### **Connection Accessories**

#### RB CONNECTOR ENDCAP 1200HMIP67 (AM400870055)



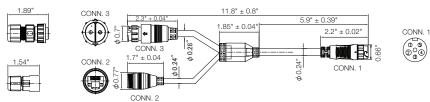




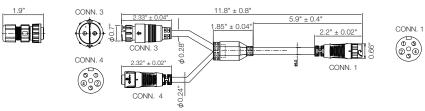
vvire#	Description	Color
1	Address(PI)	Green =
2	V-	Black ===
3	DMX+	Yellow
4	V+	Red ===
5	DMX-	Blue

4 of 8

#### RB RJ45 STARTER Y-CABLE IP67 (AM401000055)



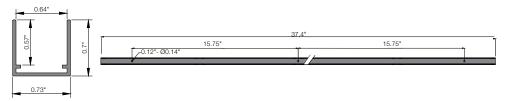
## RB 5PIN POWER INJ Y-CABLE IP67 (AM400990055)



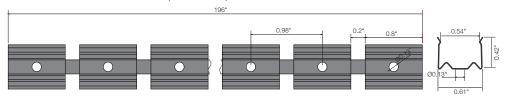
#### www.traxontechnologies.com | www.osram.us/traxon

#### **Mounting Accessories**

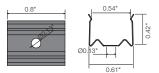
# Aluminium U-channel U-CHANNEL OUTDOOR VB 950 (AM400970055)



#### 304 Stainless Steel Flexible Strip FLEXIBLE MOUNT STRIP VB 196" / ROLL (AM400930055)

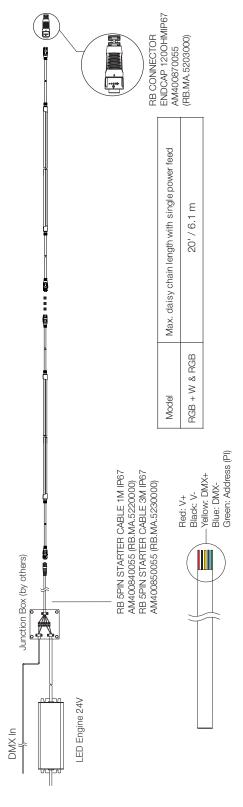


## SINGLE MOUNT BRACKET VB (AM400950055)



## Typical Wiring with 5-pin Starter Cable

NOTE: Mounting accessories not shown.

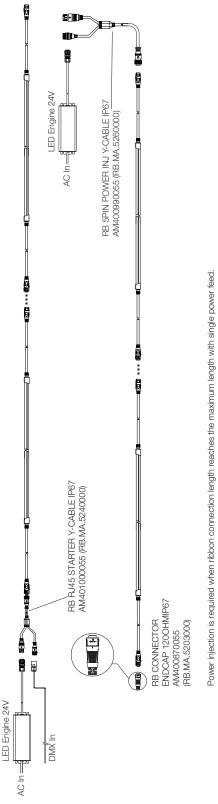


www.traxontechnologies.com | www.osram.us/traxon

©2021 TRAXON TECHNOLOGIES - AN OSRAM BUSINESS. ALL RIGHTS RESERVED. TRAXON™, TX CONNECT®, ARE TRADEMARKS OF TRAXON TECHNOLOGIES. U.S. PATENTS, E.U. PATENTS, JAPAN PATENTS, OTHER PATENTS PENDING. SPECIFICATIONS ARE SUBJECT TO CHANGE WITHOUT NOTICE.

# Typical Power Injection with Wiring Y-Cable

NOTE: Mounting accessories not shown.



www.traxontechnologies.com | www.osram.us/traxon

©2021 TRAXON TECHNOLOGIES - AN OSRAM BUSINESS, ALL RIGHTS RESERVED. TRAXON™, TX CONNECT®, ARE TRADEMARKS OF TRAXON TECHNOLOGIES. U.S. PATENTS, E.U. PATENTS, JAPAN PATENTS, OTHER PATENTS PENDING. SPECIFICATIONS ARE SUBJECT TO CHANGE WITHOUT NOTICE.

Ordering

# Fixtures

Model No.	Description	Item Code
RB.UO.6150100	PX RB RGB 61PPR 20FT DX V1 IP67 ETL (END CABLE FEED)	AM433490055
RB.UO.6150120	PX RB RGB 61PPR 20FT DX V2L IP67 ETL (SIDE CABLE FEED LEFT)	AM433560055
RB.UO.6150190	PX RB RGB 61PPR 20FT DX V2R IP67 ETL (SIDE CABLE FEED RIGHT)	AM433630055
RB.UO.6150130	PX RB RGB 61PPR 20FT DX V3 IP67 ETL (BOTTOM CABLE FEED)	AM433700055

#### TX Connect

Model No.	Description	Item Code
RB.MA.5220000	RB 5PIN STARTER CABLE 1M IP67	AM400840055
RB.MA.5230000	RB 5PIN STARTER CABLE 3M IP67	AM400850055
RB.MA.5270000	RB 5PIN STARTER CABLE 5M IP67	AM415500055
RB.MA.5260000	RB 5PIN POWER INJ Y-CABLE IP67	AM400990055
RB.MA.5240000	RB RJ45 STARTER Y-CABLE IP67	AM401000055
N/A	RB CONNECTOR ENDCAP IP67	AM400860055
RB.MA.5203000	RB CONNECTOR ENDCAP 1200HM IP67	AM400870055

# TX Cutting tools

Model No.	Description	Item Code
N/A	PX RIBBON CUTTING TOOL	AM412950055
N/A	PX RIBBON SEALING GLUE 100ML	AM412960055
N/A	RX RIBBON VB FIELDCUT ENDCAP 20PC	AM412970055

# TX Mounting

Model No.	Description	Item Code
N/A	FLEXIBLE MOUNT STRIP VB 5M	AM400930055
N/A	SINGLE MOUNT BRACKET VB 20PC	AM400950055
N/A	U-CHANNEL OUTDOOR VB 950	AM400970055

## **TX Power Supply**

Model No.	Description	Item Code
N/A	LED ENGINE 100W 24V OUTDOOR	AM175860055

Addressing Device
Please contact your sales representative for details.

Our Brands



